
### A Tutorial on Acoustical Transducers: Microphones and Loudspeakers



Robert C. Maher Montana State University



EE217 Science of Sound Spring 2011

Test Sound



# Outline

- Introduction: What is sound?
- Microphones
  - Principles
  - General types
  - Sensitivity versus Frequency and Direction
- Loudspeakers
  - Principles
  - Enclosures
- Conclusion

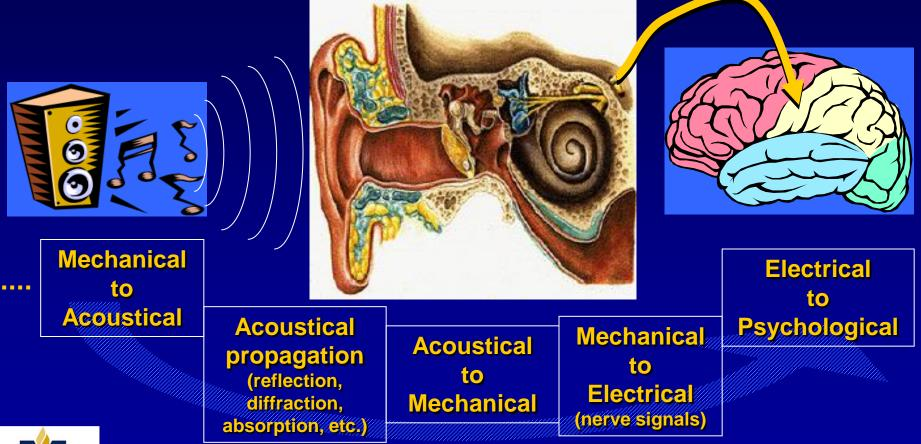


## Transduction

- Transduction means converting energy from one form to another
- Acoustic transduction generally means converting sound energy into an electrical signal, or an electrical signal into sound
- Microphones and loudspeakers are acoustic transducers



## Acoustics and Psychoacoustics





## What is Sound?

- Vibration of air particles
- A rapid fluctuation in air pressure above and below the normal atmospheric pressure
- A wave phenomenon: we can observe the fluctuation as a function of time and as a function of spatial position



# Sound (cont.)

- Sound waves propagate through the air at approximately 343 meters per second
  - Or 1125 feet per second
  - Or 4.7 seconds per mile ≈ 5 seconds per mile
  - Or 13.5 inches per millisecond ≈ 1 foot per ms
- The speed of sound (*c*) varies as the square root of absolute temperature
  - Slower when cold, faster when hot
  - Ex: 331 m/s at 32°F, 353 m/s at 100°F



# Sound (cont.)

- Sound waves have alternating high and low pressure phases
- Pure tones (sine waves) go from maximum pressure to minimum pressure and back to maximum pressure. This is one cycle or one waveform period (T).



## Wavelength and Frequency

- If we know the waveform *period* and the speed of sound, we can compute how far the sound wave travels during one cycle. This is the *wavelength* (λ).
- Another way to describe a pure tone is its frequency (f): how many cycles occur in one second.



## **Wave Relationships**

- $c = f \cdot \lambda$  [m/s = /s · m]
- T = 1/f
- $\lambda = T \cdot c$ 
  - c = speed of sound [m/s]
  - f = frequency [ /s]
  - $-\lambda =$  wavelength [ m ]
  - -T = period [s]
  - Note: high frequency implies short wavelength, low frequency implies long wavelength



#### **Sound Amplitude and Intensity**

- The amount of pressure change due to the sound wave is the sound *amplitude*
- The motion of the air particles due to the sound wave can transfer energy
- The rate at which energy is delivered by the wave is the sound power [W (watts)]
- The power delivered per unit area is the sound intensity [ W/m<sup>2</sup> ]



## **Microphone Principles**

#### Concepts:

- Since sound is a pressure disturbance, we need a pressure gauge of some sort
- Since sound exerts a pressure, we can use it to drive an electrical generator
- Since sound is a wave, we can measure simultaneously at two (or more) different positions to figure out the direction the wave is going



## Microphone: Diaphragm and Generating Element

- Diaphragm: a membrane that can be set into motion by sound waves
  - Sensitivity: how much motion from a given sound intensity
- Generating Element: an electromechanical device that converts motion of the diaphragm into an electrical current and voltage
  - Sensitivity: how much electrical signal power is obtained from a given sound intensity



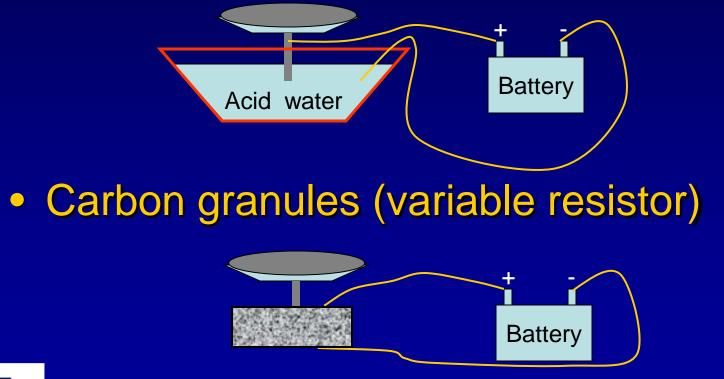
#### **Electrical Generators**

- Variable Resistor
- Variable Inductor
- Electromagnetic
- Variable Capacitor
- Piezoelectric
- Other exotic methods...



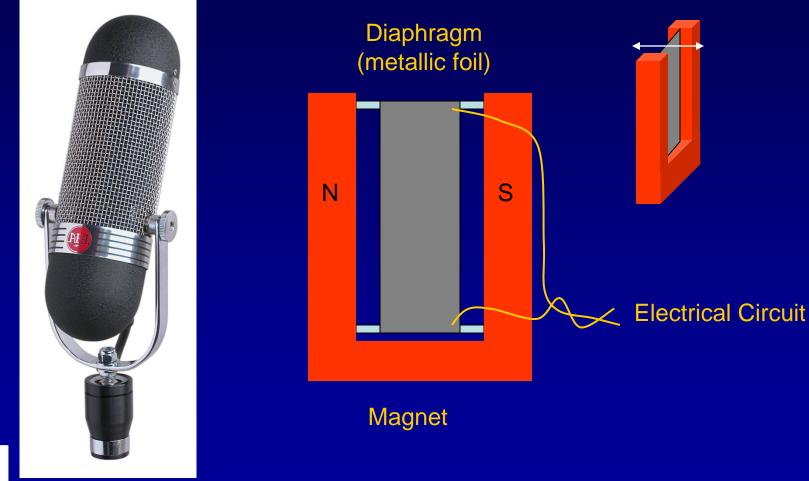
## The First Microphones...

• Alexander Graham Bell (variable resistor)





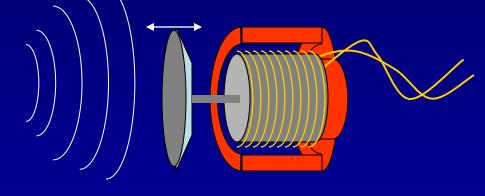
### **Ribbon Microphone**






## **Dynamic Microphone**

 Diaphragm moves a coil of wire through a fixed magnetic field: Faraday's Law indicates that a voltage is produced







## **Piezoelectric Microphone**

- Piezoelectric generating element: certain crystals produce a voltage when distorted (piezo means "squeeze" in Greek)
- Diaphragm attached to piezo element
- Rugged, reasonably sensitive, not particularly linear



## **Capacitor (Condenser) Mic**

- Variable electrical capacitance
  British use the word "condenser"
- Currently the best for ultra sensitivity, low noise, and low distortion (precision sound level meters use condenser mics
- Difficult to manufacture, delicate, and can be too sensitive for some applications



## **Condenser Mic (cont.)**

- Capacitance = charge / voltage
- Capacitance ≈ ε A / d
  A = area, d=distance between plates
  ε = permittivity

Diaphragm

ackplate

signal voltage ≈ d · (charge / (ε · A))

constant

High impedance

preamp





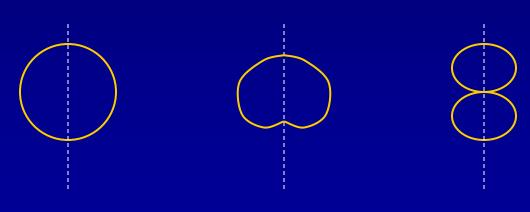
## **Microphone Patterns**

- A single diaphragm acts like a pressure detector
- Two diaphragms can give a *directional* preference
- Placing the diaphragm in a tube or cavity can also give a directional preference



## Microphone Patterns (cont.)

- Omnidirectional: all directions
- Unidirectional or Cardioid: one direction
- Bi-directional or 'figure 8': front and back pickup, side rejection





## **Microphone Coloration**

- Most microphones are *not* equally sensitive at all frequencies
  - The human ear is not equally sensitive at all frequencies either!
- The frequency (and directional) irregularity of a microphone is called *coloration*
- Example: 🐠

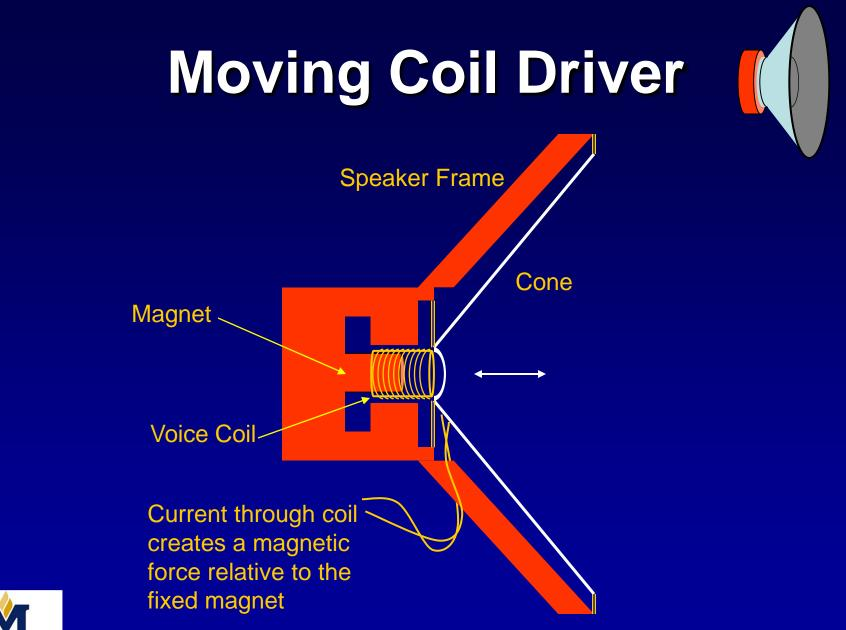


## Loudspeakers

### Loudspeakers

- Diaphragm attached to a *motor element*
- Diaphragm motion is proportional to the electrical signal (audio signal)
- Efficiency: how much acoustical power is produced from a given amount of input electrical power







## Mechanical Challenges

- Large diameter diaphragm can produce more acoustic power, but has large mass and directional effects
- Diaphragm displacement (in and out) controls sound intensity, but large displacement causes distortion
- Result: low frequencies require large diameter and large displacement



#### **Unbaffled Driver**

Air has time to "slosh" between front and back at low frequencies: poor bass response



## **Baffled Driver (flush mount)**

Baffle prevents front-back interaction: improved low frequency performance



#### Loudspeaker Enclosure


- Enclosure is a key part of the acoustical system design
- Sealed box or acoustic suspension
   enclosed air acts like a spring
- Vented box or bass-reflex
   enclosed air acts like a resonator
- Horns and baffles



## **Acoustic Suspension**

Sealed box acts as a stiff "air spring"

Enclosed volume chosen for optimum restoring force



Relatively weak (compliant) cone suspension

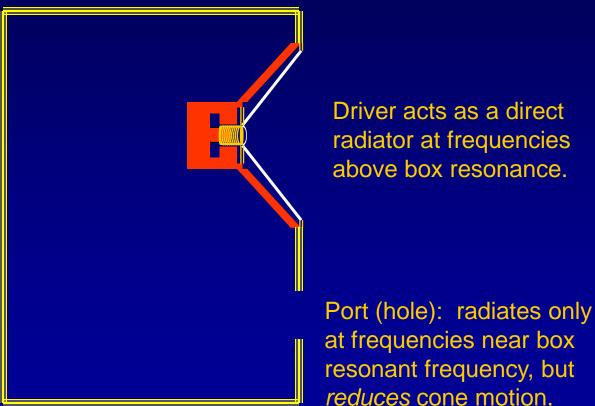
Greatly reduced nonlinear distortion!



## **Ported (Resonant) Enclosure**

Ported box is a Helmholtz resonator.

Enclosed volume and port size chosen to boost acoustic efficiency at low frequencies: reduces required cone motion for a given output, allowing lower distortion.





## **Other Loudspeaker Issues**

- Multi-way loudspeakers: separate driver elements optimized for low, mid, and high frequencies (woofer, squawker, tweeter)
- Horns: improve acoustical coupling between driver and the air
- Transmission line enclosures
- Electrostatic driver elements
- 'Powered' speakers



## Conclusions

- Microphone: a means to sense the motion of air particles and create a proportional electrical signal
- Loudspeaker: a means to convert an electrical signal into proportional motion of air particles
- Engineering tradeoffs exist: there is not a single best solution for all situations

